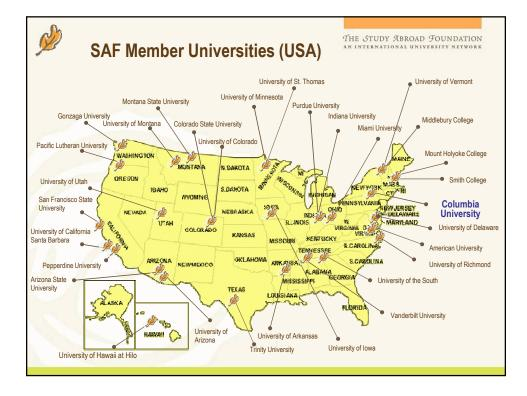
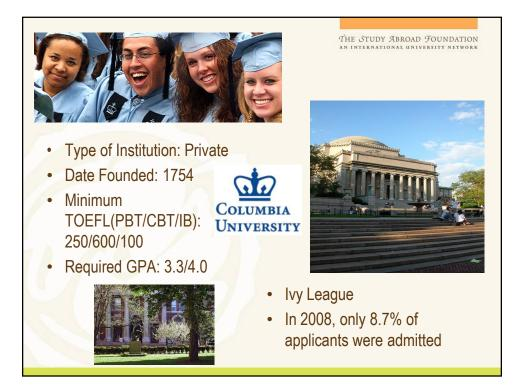


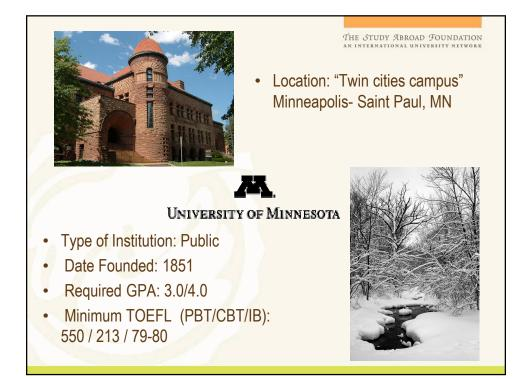
SAF member u	niversities	THE STUDY ABROAD FOUNDATION an international university network
SAF member u Hamerican University Arizona State University Colorado State University Colorado State University Columbia University Gonzaga University Miami University Middlebury College Montana State University Middlebury College Montana State University Mount Holyoke College Pepperdine University Mount Holyoke College Pepperdine University Mount Holyoke College Pepperdine University Mount Holyoke College Pepperdine University Mourt Holyoke College Pepperdi	INIVERSITIES	IRELAND: University College Dublin University of Limerick AUSTRALIA: University of Queensland Wollongong University NEW ZEALAND: University of Auckland University of Canterbury CANADA: University of Calgary University of Toronto University of Victoria Vancouver Island University

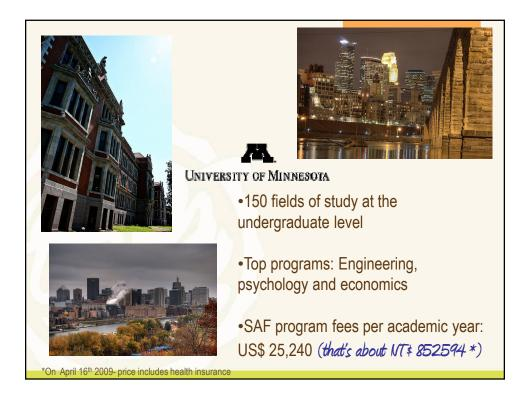


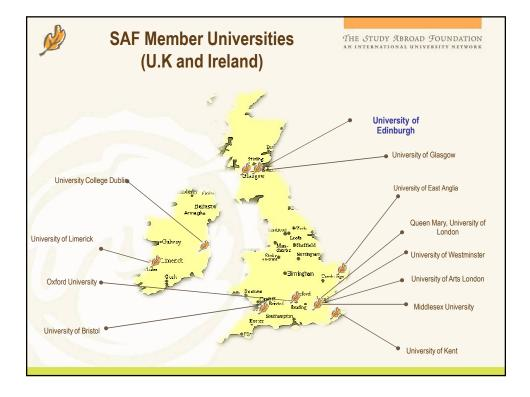


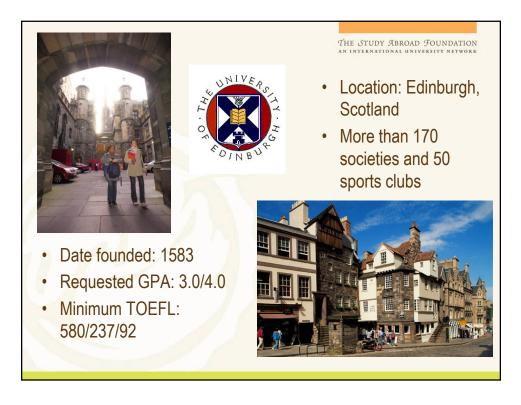




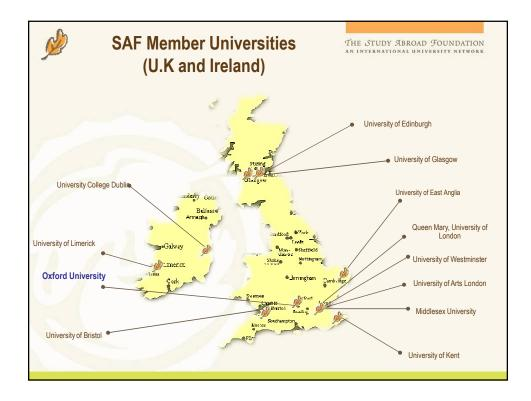


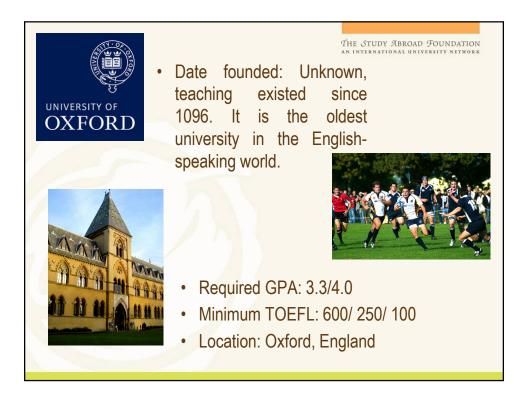




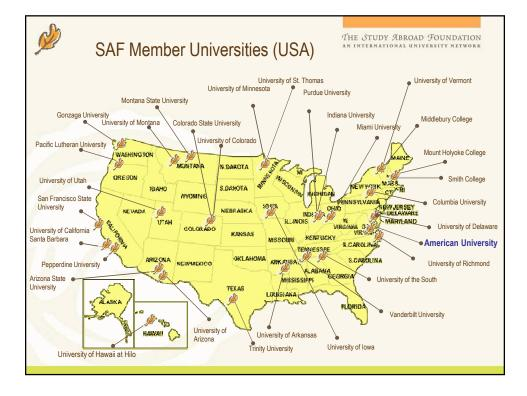








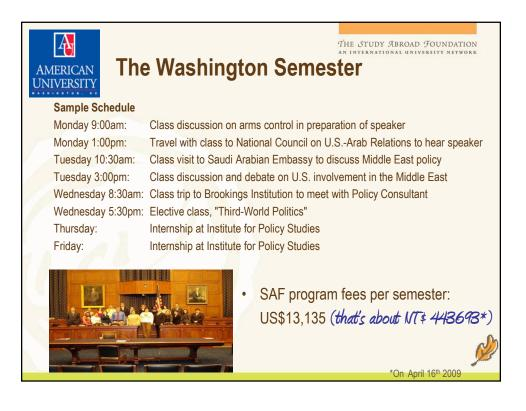


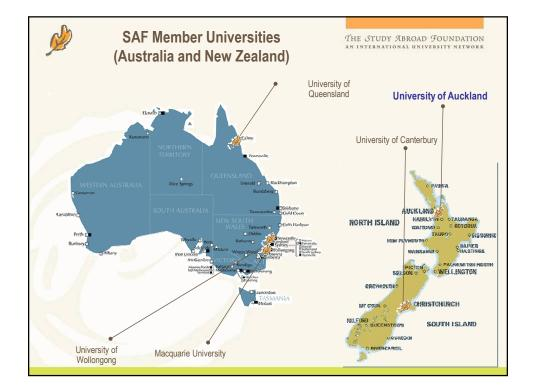


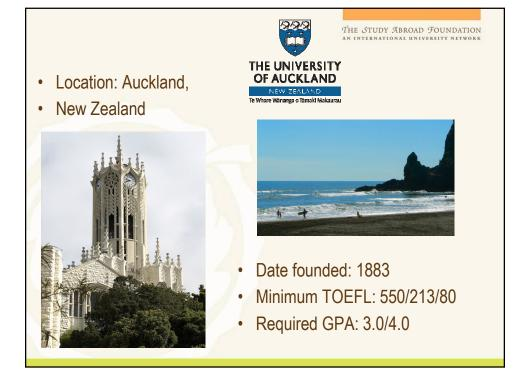




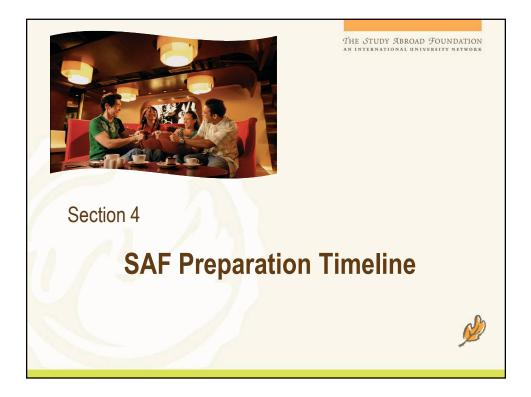
14

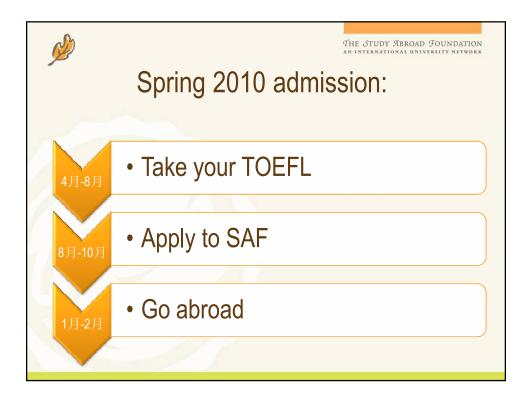




















		Fall Sem.	Spring Sem.		Fall Sem.	Spring Sem.	Fall ESL +
JSA	Academic Year	Academic	Academic	Full Year ESL	ESL	ESL	Spring Acad.
American University	\$25,250	\$14,425	\$14,450				n/a
Arizona State University (Homestay)			n/a	\$17,885	\$10,645	\$10,645	
Arizona State University							
Off Campus Apartment)			n/a	\$16,460		n/a	
Colorado State U.	\$30,890	\$17,420	\$17,420	\$19,005	\$11,435	\$11,435	\$25,070
Columbia University	\$50,835	\$27,560	\$27,560	n/a		n/a	
Gonzaga University	\$32,360	\$17,965	\$17,930	\$15,910	\$9,890	\$9,890	\$24,040
ndiana University	\$34,785	\$19,455	\$19,455	\$16,190	\$10,120	\$10,120	\$25,630
Miami University	\$34,630	\$19,300	\$19,300	n/a	n/a	n/a	n/a
Middlebury College	\$43,400	n/a	n/a	n/a	n/a	n/a	n/a
Montana State University	\$21,465	\$12,670	\$12,670	\$19,455	\$11,755	\$11,755	\$20,850
Mount Holyoke College	\$39,705	\$21,715	\$21,715	n/a	n/a	n/a	n/a
Pepperdine University	\$51,405	\$27,540	\$27,540	n/a	n/a	n/a	n/a
Purdue University	\$30,870	\$17,345	\$17,345	n/a	n/a	n/a	n/a
San Francisco State University	\$29,615	\$16,750	\$16,750	\$22,640	\$13,405	\$13,405	\$26,320
Smith College	\$45,615	n/a	n/a	n/a	n/a	n/a	n/a
Trinity University	\$34,790	\$19,320	\$19,320	n/a	n/a	n/a	n/a
/anderbilt University	\$41,405	\$22,630	\$22,630	n/a	n/a	n/a	n/a
Jniversity of Arizona	\$29,150	\$16,485	\$16,485	\$20,765	\$12,300	\$12,300	\$25,060
Jniversity of Arkansas	\$16,065	\$10,025	\$10,025	\$16,905	\$10,410	\$10,410	\$16,620
University of California - Santa Barbara	\$22,120	\$10,075	\$10,015	n/a	n/a	n/a	n/a
University of Colorado	\$38,010	\$21,130	\$21,015	\$24,110	\$14,085	\$14,085	\$31,195
Jniversity of Delaware	n/a	n/a	n/a	\$26,260	\$15,135	\$15,135	n/a
J. of Hawaii at Hilo (
ESL Hawaii Community College)	\$21,100	\$12,430	\$12,430	\$18,045	\$11,205	\$11,205	\$20,060
University of Iowa	\$33,300	\$18,485	\$18,485	\$18,535	\$11,535	\$11,535	\$25,700
University of Minnesota	\$25,240	\$14,455	\$14,455	\$20,540	\$12,110	\$12,110	\$22,940
Jniversity of Montana	\$23,540	\$13,720	\$13,720	\$15,380	\$9,605	\$9,605	\$19,525
Jniversity of Richmond	\$41,590	\$22,910	\$22,910	n/a	n/a	n/a	n/a
Jniversity of St. Thomas	\$25,615	\$14,610	\$14,610	\$22,330	\$13,015	\$13,015	\$24,050
Jniversity of the South	\$46,200	\$24,985	\$24,710	n/a	n/a	n/a	n/a
Jniversity of Utah	\$24,730	\$14,280	\$14,280	\$13,795	\$8,795	\$8,795	\$19,345
University of Vermont	\$23,465	\$13,595	\$13,595	n/a	n/a	n/a	n/a
	004.005	010.105	010 105		,		,

University College Dublin (EUR)	22,525	12,860	12,860	17,215	8,300	12,185	
RELAND		Fall Sem. r Academic	Spring Sem. Academic	Full Year ESL F		Spring Sem. ESL	
		-					
University of Westminster (GBP)	15,015	8,550	9,255	10,905	5,945	7,865	12,615
University of Kent (GBP)	16,290	7,705	10,255	n/a	n/a	n/a	n/a
University of Glasgow (GBP)	13,575	7,430	8,070	n/a	n/a	n/a	n/a
Jniversity of Edinburgh (GBP)	15,475	8,670	9,300	12,880	6,160		13,125
Jniversity of East Anglia (GBP)	15,190	8,470	9,215	12,755	7.015	11,535	13,735
Iniversity of Bristol (public) (GBP)	13,860	7,930	8,280				
Iniversity of Bristol (private) (GBP)	17.295	9,650	10,000	n/a	n/a	n/a	n/a
Jniversity Arts London (GBP)	18.050	7.475	12.525			n/a	n/a
Queen Mary University (GBP)	14,420	7.960	8.750	n/a	n/a	n/a	
Oxford University-St Anne's College GBP)	23,305		16,305				
JNITED KINGDOM /liddlesex University (GBP)	Academic Year 14,935	Fall Sem. Academic 9,035	Academic 8.385	Full Year ESI n/a	_ Sem. ESL 6,580		Spring Acad. 12,430
			Spring Sem.				

							N
J. of Canterbury (NZD)	37,005	22,665	22,665	27,805	18,065	18,065	33,050
J. of Auckland (NZD)	38,805	22,955	22,955	35,535	21,970	21,970	37,890
New Zealand	Full Year Academic	Sem 2, Academic	Sem 1, Academic	Full Year ESL	Sem 2, ESL	Sem 1, ESL	Sem 2 ESL + Sem 1 Academi
J. of Wollongong (AUD)	31,070	18,455	18,675	20,875	13,420	13,420	26,465
J. of Queensland (AUD)	35,655	20,365	20,060	23,120	14,640	14,640	29,030
USTRALIA	Full Year Academic	Sem 2, Academic	Sem 1, Academic	Full Year ESL	Sem 2, ESL	Sem 1, ESL	Sem 2 ESL + S m 1 Academic





